

SATELLITE PTT Radios



What is SATELLITE PTT?

The Icom IC-SAT100/M are the dedicated satellite push-to-talk (PTT) radios, and are the only PTT radios offering real-time communications at the push of a button between a group of individuals, each of whom can be anywhere on the planet^{*1}. The IC-SAT100/M use the Iridium[®] satellite communication network, which covers the entire globe, including both poles.




Main Features

One-to-Many Communication



IC-SAT100/M users can immediately start talking to all the radios in the same talkgroup, with just a push of the transmit (PTT) button.

Total Global Coverage, Including the Poles



The Iridium[®] satellite network covers the entire globe, including both poles, and can provide global communications anywhere on the planet^{*1}.

Interoperability with Conventional Radios



With a VE-PG4 RoIP gateway, the IC-SAT100/M can interconnect with an IP phone, WLAN, LTE, IDAS digital^{*2}, analog transceivers and other communication systems.

Real-Time Communication



Using 66 Low Earth Orbit (LEO) Iridium[®] satellites, the IC-SAT100/M provides low-latency communication, and broader, more reliable network coverage, compared to Geosynchronous Equatorial Orbit (GEO) satellites.

*1 Subscription contracts are required for using the IC-SAT100/M. Depending on the country or region, carrying and/or use of the IC-SAT100/M may be prohibited. *2 Type-D multi-site trunking and conventional systems.

Compact Handheld Satellite PTT Radio

SATELLITE PTT IC-SAT100

- IP67 waterproofing and dust-tight protection 1500 mW of powerful audio
- 14.5 hours* of long lasting battery life Emergency key on the top panel
- Short Data Message
 Voice Recording function
- Built-in Bluetooth[®] capability
 AES 256-bit encryption for security

And More

- Multiple language display (English, Chinese, French, Japanese, and Spanish)
- Integrated GPS receiver shows a received signal position information on the display
- SMA type antenna connector for an external antenna
- AguaQuake[™] function clears any water ingress that may penetrate the speaker grill of the unit
- USB charging
- Tested to the MIL-STD-810 environmental tests
- * TX : RX : standby = 5 : 5 : 90.

Supplied Accessories

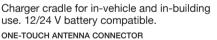
• BP-300 Li-ion battery pack • BC-241 desktop charger • BC-242 AC adapter • FA-S102U antenna • MBB-5 belt clip

Optional Accessories (for the IC-SAT100)

Docking Station for In-Vehicle Use

FA-S103U **AH-40** HM-222H BC-247

DOCKING STATION BC-247



FA-S103U

Easily replace the antenna tip to an external antenna. (SMA to BNC)

EXTERNAL ANTENNA AH-40

Magnet mount antenna with 1.5 m, 4.9 ft coaxial cable. SPEAKER-MICROPHONE

HM-222H


Use the HM-222H (or an external headset) to transmit, while the radio is attached to the BC-247.

Active Antenna for In-Building Use

EXTERNAL ANTENNA AH-41

Maximum 169 m; 554.5 ft* coaxial cable for installing in a clear location to obtain a line-of-sight path to the satellite.

* Use optional OPC-2462 (59 m: 193.5 ft) or user supplied coaxial cable (Max. 169 m; 554.5 ft) to meet Iridium® performance requirements, and comply with FCC regulations.



o ICOM

TDL 1605110



HEADSET VS-3 Bluetooth® headset



MULTI-CHARGER BC-214N' Charges up to six batteries (with/without transceivers) at the same time.



COAXIAL CABLE **OPC-2422** Coaxial cable (5D-HFA) for

the AH-40.



EXTERNAL ANTENNA

OPC-2113 coaxial cable

Pole mount passive antenna.

AH-38

COAXIAL CABLE **OPC-2113** the AH-38. 10 m⁻ 32 8 ft

For more information check the Icom website:







COAXIAL CABLE **OPC-2462** Coaxial cable (5D-HFA) for the AH-41.

Coaxial cable (5D-HFA) for

59 m⁻ 193 5 ft

(BC-157S, AC adapter supplied.) 5 m, 16.4 ft separately required. * The AD-140 charger adapters are supplied with the BC-214N, depending on the charger version.

In-Building and In-Vehicle Use

SATELLITE PTT IC-SAT100M

Main unit

о ICOM

Antenna You can replace the antenna with AH-40 external antenna. (Antenna connector: SMA)

RF unit (CPU and (of o and Iridium[®] module)

- Install the antenna unit (with RF unit) to the rooftop, and use the radio from indoors, or even from the basement
- Easy wiring works between the antenna unit (with RF unit) and main unit using a LAN cable (Cat 5e)*1
- Compatible with both 13.2 and 26.4 V DC vehicle power source
- Antenna unit with RF unit: IP67, Main unit: IP54, Microphone: IP55
- 1500 mW powerful audio output

SP-microphone

о ICOM

LISTENIN 6.0 km N

Antenna unit (with RF unit)

And More

- Voice Recording function Built-in Bluetooth® capability
- Multiple language display (English, Chinese, French, Japanese, and Spanish)
- · Integrated GPS receiver shows received signal position
- Short Data Message
 AES 256-bit encryption for security
- Tested to the MIL-STD-810 environmental tests
- ^{*1} User supplied LAN cable is required to replace the supplied 20m LAN cable.

Package includes:

- Main unit
 Antenna unit with RF unit
 Multi-functional speaker-microphone
- OPC-2435 DC power cable
 OPC-2102 LAN cable (20 m, 65.6 ft)
- · Mobile bracket for the main unit · Antenna angle and mounting kits

IC-SAT100/M Short Data Message Applications for iOS[™]/Android[™] devices





SHORT DATA MESSAGE APPLICATION **RS-SAT100**

This application lets a user send and receive a short data message from a phone through the satellite. Use Bluetooth® connection between the radio and Android[™]/iOS[™] device.

Features

- · Easy texting similar to a chat or SNS application using a large display and keyboard on the iOS™/Android™ device
- Download free on App Store or Google Play[™]

Optional Accessories (for the IC-SAT100M)







EXTERNAL SPEAKER **SP-30**

EXTERNAL SPEAKERS SP-35 / SP-35L SP-35: 2 m, 6.5 ft cable SP-35L: 6 m, 19.6 ft cable





AC ADAPTER **BC-157S** 12 V/7.5 A output for use with the main unit.

COAXIAL CABLE **OPC-2422**

Extension cable between

the AH-40 and the radio. 5 m. 16.4 ft



ANTENNA AH-40 Magnet mount antenna 1.5 m. 4.9 ft coaxial cable for in-vehicle use.



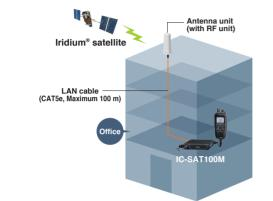
EXTENSION CABLE **OPC-2429** Extension cable for use with supplied speakermicrophone 2 m, 6.5 ft

For more information check the Icom website:





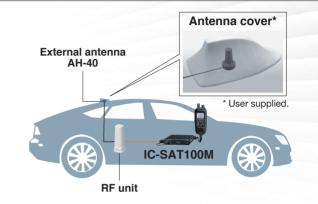
IC-SAT100M Installation Example



In-Building Use

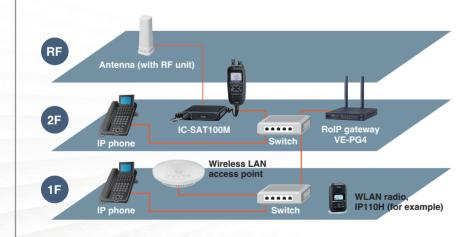
You can flexibly install the radio and the antenna (with RF unit) with only a LAN cable (Maximum 100 m, 328 ft). Using PoE (Power over Ethernet) capability, the main unit supplies power to the antenna unit through the LAN cable. Connect your PoE injector or switch to extend the distance between the main unit and the antenna unit. (802.3at compatible)

 * User supplied LAN cable is required to replace the supplied 20 m LAN cable.



Low Visibility Installation for Mobile Use

For a vehicle use, optional AH-40 must be used for optimal performance and environmental resilience. It must be placed on the top of the roof (highest point) with least sky blocking objects around. When you use a third-party antenna cover, you can cover the AH-40 making it look more discreet.



Advanced System Example with VE-PG4

The VE-PG4 is a versatile RoIP (Radio over IP network) gateway unit, which seamlessly interconnects satellite PTT radios, LMR radios, LTE radios, WLAN radios, IP phone systems, and external devices. In addition to the IP Network (LAN/WAN), the built-in LTE module* provides virtually nationwide communication coverage.

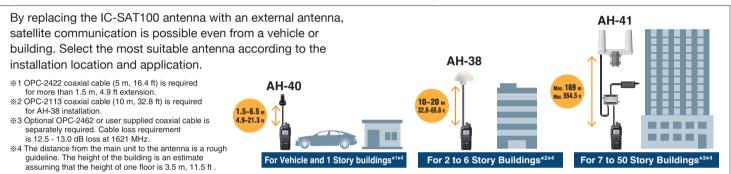
* Service availability depends on the country. Network coverage provided by a custom SIM card.



SATELLITE PTT Radios

		IC-SAT100	IC-SAT100M	
Frequency range		1616 MHz to 1626.5 MHz	1616 MHz to 1626.5 MHz	
Dimensions (W × H × D, projections not included)			Antenna unit with RF unit: 76.8 × 200 × 76.8 mm, 3 ×7.9 × 3 in	
		57.8 × 135 × 32.8 mm, 2.3 × 5.3 × 1.3 in	Main unit: 125 × 29 × 156.5 mm, 4.9 ×1.1 × 6.2 in	
			Microphone: 59.5 × 134.6 × 30.1 mm, 2.3 × 5.3 × 1.2 in	
Weight (approximate)			Antenna unit with RF unit: 500 g, 1.1 lb	
		360 g, 12.7 oz (with BP-300 and antenna)	Main unit with microphone: 1.2 kg, 2.6 lb	
Operational temperature range		–30°C to +60°C, –22 °F to 140 °F	–30°C to +60°C, –22 °F to 140 °F	
Audio output power	Internal speaker	1500 mW typical (at 5% distortion into an 8 Ω load)	1500 mW typical (at 5% distortion into an 8 Ω load)	
	External speaker	1000 mW typical (at 5% distortion into an 8 Ω load)	4 W typical (at 5% distortion into a 4 Ω load)	
Battery life (approximate)		14.5 hours (TX : RX : standby = 5 : 5 : 90)	-	
Power supply voltage		7.5 V DC (with BP-300)	13.2 V / 26.4 V DC (10.5–32 V DC)	
IP rating		IP67	IP67 (antenna unit with RF unit), IP55 (mic), IP54 (main unit)	
Talkgroup		15 groups (maximum)	15 groups (maximum)	
Antenna connector		SMA	SMA (for external antenna)	
Power over Ethernet (PoE) Capability		-	IEEE802.3at compatible Powered Device : Max 25 W, Power Source Equipment: Max 30 W	

Types of External Antennas for IC-SAT100 and Usage Guidelines



Q&A

Α.

What about communication fees?

Communication fees are typically charged at a flat rate through a monthly plan, and there are no additional call charges.* Communication fees differ, depending on the coverage area and the number of the IC-SAT100/M.

* Depending on the country or area, a flat charge plan may not apply, or the service may not be available.

Coverage Area								
Size	Small	Medium	Large	Extra Large	Jumbo			
Coverage area	100,000 km², 38,610 mi² (radius 178 km, 111 mi)	300,000 km², 115,830 mi² (radius 309 km, 192 mi)	750,000 km², 289,577 mi² (radius 480 km, 298 mi)	1,500,000 km², 579,153 mi² (radius 691 km, 429 mi)	2,250,000 km², 868,729 mi² (radius 846 km, 526 mi)			

Can I use the IC-SAT100 in any location?

A. The IC-SAT100 can be used in open spaces, like the rooftop of a building. Receiving and transmitting may fail, depending on the satellite position or any obstacles between the radio and satellites. Your body can also be an obstacle. Hook the radio upright on your shoulder rather than on your waist.



*Ask your dealer for service plan details.

What is a "Talkgroup"?

Using SATELLITE PTT, you can communicate with other IC-SAT100/M radios assigned to the same Talkgroup. The coverage area of the Talkgroup is selectable from five sizes (see the table above).

All stated features, appearances, screen shots and specifications may be subject to change without notice.

lcom, and the lcom logo are registered trademarks of lcom Incorporated (Japan) in Japan, the United States, the United Kingdom, Germany, France, Spain, Russia, Australia, New Zealand and/ or other countries. Iridium, and the Iridium connected logo are trademarks and registered trademarks of Iridium Satellite LLC. The Bluetooth[®] word mark and logos are registered trademarks owned by Bluetooth SIG, Inc. and any use of such marks by Icom Inc. is under license. IDAS and AQUAQUAKE are trademarks of Icom Incorporated. All other products or brands are registered trademarks or trademarks of their respective holders.

Icom Inc. 1-1-32, Kamir	www.icomjapan.com		
Icom America Inc.	Icom (Europe) GmbH	Icom (Australia) Pty. Ltd.	Your local distributor/dealer:
www.icomamerica.com	www.icomeurope.com	www.icom.net.au	
Icom Canada	Icom Spain S.L.	Icom Asia Co., Ltd.	
www.icomcanada.com	www.icomspain.com	www.icomasia.com	
Icom Brazil E-mail: sales@icombrazil.com	Icom (UK) Ltd. www.icomuk.co.uk	Shanghai Icom Ltd.	

E-mail: sales@icombrazil.com

Icom France s.a.s. www.icom-france.com www.bjicom.com

19NHH539C1